

GT041 8" Silver Security Squeegee Replacement Blade

GT042 8" Silver Security Squeegee

GT045, GT048, GT049 Squeegee Blade (140", 18" or 12" roll)

GT050 Unger Pro Handle

GT053-056 Squeegee & Channel (6", 8", 12" or 18")

GT057 5" Crusher Handle

GT058 8" Crusher Handle

GT059 8" Flatfoot Squeegee Blade

GT061 8" Pro Squeegee Blade

GT062 6" Pro Squeegee

GT063 6" Pro Squeegee Blade

GT064 8" Pro Squeegee Deluxe

GT069 6" Flatfoot Squeegee Blade

GT118 Blue Squeegee Refill (6", 8", 12", 18" or 120" roll)

GT122 Blue Max Squeegee with Handle

GT204 Super Clear Max Squeegee with Handle

What is a Flatfoot Saneedee5

FLATFOOT is the brand name given to the specially angled blade for the Pro Squeegee. The angle is designed to maximize the surface area in contact with the film, thereby removing much more mounting solution than a standard Pro blade with a square edge.

Pro Blade Flatfoot Blade

GT094 Replacement Nozzle for 3 Gallon Sprayer

GT095 Pressure Relief Valve for 3 Gallon Sprayer

GT090 Spraymaster Trigger Sprayer

GT096 Polyspray 2

GT097 32 oz. Bottle

GT098 Adjustable Spray Pump

GT101N Stainless Steel 5 Gallon Pressure Sprayer

GT102 3 Gallon Pressure Sprayer

GT102P Replacement Pump for 3 Gallon Sprayer

GT160 19oz. Film Guard

GT162P Pink Adhesive Remover

GT164 Spray Adhesive Remover

GT714 X-100 Mounting Solution

GT715 Sprayaway Glass Cleaner

GT733 Dirt-Off Concentrate

GT734 Dirt-Off Empty Quart Bottle (Not Shown)

GT735 Film-On Concentrate

GT736 Film-On Empty Quart Bottle (Not Shown)

Installation Tip

Dirt-off concentrate is designed to

use Film-On concentrate for the best

like common soaps and shampoos.

cans make excellent add-on sales to

*Do not use GT714 on Bronze films, it

your customers, too.

will demetalize the film.

loosen dirt/smoke and other contaminants

from glass for fast, easy window prep. Then

application solution available! Pure surfactant,

After installing film, be sure to clean and polish

it with Film Guard, a product specifically for window films. The giant-sized 19oz. aerosol

like that found in Film-On, leaves no residue

GT095 GT090

GT101N

GT102P

GT714















GT164 **GT162P**



GT160









Handled Squeegees



GT070 Wipe Refill GT072 Tork Wipe Dispenser GT085 White Scrub Pad. Pack of 10 GT085THK White Scrub Pad, Thick (left) GT130 Gasket Wizard **GT132** Hook Tool **GT176** Waist Apron GT194 Gasket Push Stick GT250 Heat Gun GT921 Jiffy Steamer Film Remover

GT119 4" Black Smoothie Tube Squeegee GT120 9" Black Smoothie Tube Squeegee GT121 28" Black Smoothie Tube Squeegee GT141 20" Blue Turbo with Handle GT142 8" Blue Turbo with Handle GT143 4" Blue Turbo with Handle GT144 20" Blue Turbo Replacement Blade GT146 28" Black Smoothie Blade **GT145** 18 1/2" Yellow Turbo Squeegee GT147 18 1/2" Yellow Turbo Squeegee Blade GT150 Red Baron Squeegee GT235 5 1/2" Yellow Turbo Squeegee GT236 5 1/2" Yellow Turbo Squeegee Blade Which squeegee is best?





GT130





Installation/Removal Tips

The Gasket Wizard makes working on roll-down windows a breeze! Stainless steel panels attach with stretch cords to pull the gasket back out of your way while you clean and apply tint. A real time saver for cleaner installations without damaging gaskets!

Pressure sensative film removal can be accomplished by several methods. The most effective by far is the use of the Jiffy Steamer. This tool effectively and cleanly softens the adhesive allowing for easy removal of window film.


طه

ā

Black rubber squeegees are designed to be used in the cleaning of windows by squeeging off the cleaning solution after scraping or scrubbing the windows. On the facing page, the Squeegee and Channel (GT053-056) in conjunction with an Unger Pro handle (GT050) is the best choice for cleaning flat glass. The Black Smoothie Tube Squeegees are the better choice for cleaning automotive windows due to the curvature of glass.

Harder durometer squeegees are needed to properly remove application solution from behind films. The Power Stroke Squeegees (GT254-256), Super Clear Max Squeegee (GT203-204), or Blue Max Squeegee (GT117, 122), used in conjunction with an Unger Pro handle, are all excellent for vehicular work.

Flat glass installers should use a Blue Squeegee Refill (GT118) in a channel with the Unger Pro handle (GT050) to squeegee out the mounting solution on films up to 6 millimeters thick. The ergonomic Silver Security Squeegee (GT042) or a Pro Squeegee (GT062 or GT064) have been proven highly effective squeegees on both thicker security films and sputtered films.





Tube Squeegees

(right)



GT132

Miscellaneous



Hard Card Squeegees

GT035 Whale Tail **GT036** Whale Tail Replacement Blade **GT037** Whale Tail Replacement Handle GT038 Clear Super Squeegee, GT066 Clear Super Squeegee, Large 6" GT067 Clear Super Squeegee, Small 3" **GT068** Hard Card Sharpener GT079 4" 3M Gold Squeegee GT080 4" 3M Blue Squeegee GT083 Lil Chizzler, Blank GT086 Teflon Edge Squeegee **GT086BLK** Teflon Black Squeegee **GT086GLD** Teflon Gold Squeege **GT086PLT** Teflon Platinum Squeegee **GT087** PVC Squeegee GT088 Bondo Squeegee **GT099** Universal Squeegee **GT113White** White Diamond Tip GT113Red Red Diamond Tip GT113Yellow Yellow Diamond Tip GT113Green Green Diamond Tip

Is Harder Better?

Not really! Every installer has a few favorite hard cards and there are many different types of situations where you might need one. The Gold Teflon (GT086GLD), Black Teflon (GT086BLK), and White Teflon (GT086) are the most popular and excellent for many vehicular, flat glass, and vinyl installations. Try a Platinum hard card (GT086PLT) for heat shrinking rear windows. The Diamond Tip (GT113) is new and many installers like it's angled tips for getting into corners; it is available in 4 hardnesses to meet your personal preferences. (White hardest to green softest.)

(not pictured)

(not pictured)

Xtra-Large 12"

45

Really Necessary?

GT174 2-Pc. Pocket Detective Meter

GT179 Pocket Detective 2.1 Sensors

GT961 Insulated Glass Thickness & Gap

GT175 Pocket Detective 2.1 Base

GT960 Low-E Coating Detector

Guage

GT962 Heat Lamp Unit

GT964 U.V. Meter

GT963 U.V. Light Source Pen

GT966 V.L.T. and Power Meter

GT968 Digital BTU & Trans-Meter

GT969 Toughened Glass Indicator

(meters sold seperately)

GT974 Professional Meter Sales Kit

GT970 Remote Thermometer

w/Laser Light

GT971 Meter Carrying Case

GT972 Digital Tape Measure

GT978 Laser Thermometer

GT973 UV Meter

GT967 Digital BTU Meter

GT965 Scientific U.V. & Lumen Meter

The proper use of professional these factors is the primary cause of improper film selection. Be an informed professional by using the correct tools.









GT179



GT961





GT968







GT962

GT973







GT969



GT965

GT972

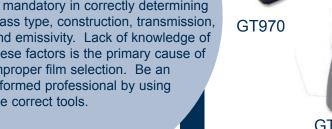


GT971

Meters *please visit our website for detailed descriptions of all meters



quality meters and measuring devices is mandatory in correctly determining glass type, construction, transmission, and emissivity. Lack of knowledge of











GT186



GT075 Yellow Film Marker

GT076 Film Opaquer Pen - Thin Point

GT077 Film Opaquer Pen - Broad Point

GT157 1/2" Black Out Tape - 150' Roll

GT158 1" Black Out Tape - 150' Roll

GT159 1 1/2" Black Out Tape - 150' Roll

GT182 36" Straight Rule

GT183 18" Straight Rule

GT186 8" Triangle 30/60 degrees with Circle Templates

GT187 12" Triangle 45/90 degrees with Circle Templates

GT190 5-Way Trim Guide

GT821 Blade Holder *For GT822

GT822 72" Box Slitter Channel (not pictured)

> GT911 Film Handler 72" (ladder not included)

GT912 Film Handler Cutter Assembly

GT913 12" Film Handler Riser Assembly for Security Film

Film Handler

The 72" Film Handler is a must have tool; especially when using 60" and 72" film. Be sure to add the 12" Riser Assembly (GT913) when installing Security Film. If you do not want to invest in a Film Handler, try a Box Slitter Channel (GT822) with a blade holder (GT821). This tool will allow you to slit film as you pull it off the roll!

GT030 Motus D-Grip Handle

GT033 Red Devil Squeegee

GT040 Slim Foot

GT043 Big Foot

GT044RED Little Foot Red

GT044BLK Little Foot Black

GT044BLU Little Foot Blue

GT091 Slammer

GT092 Shuttle

GT117 Blue Max 5" Hand Squeegee

GT117A Angled Blue Max 5" Hand Squeegee

GT148 Block Squeegee, Plain 6"

GT149 Block Squeegee, Plain 12"

GT202 The Conquerer

GT203 Super Clear Max Squeegee Blade

GT203A Angled Super Clear Max Squeegee Blade

GT207 Side Swiper

GT254 Power Stroke Blue

GT255 Power Stroke Red

GT256 Power Stroke Yellow

GT257 5" Orange Crush

GT258 5" Cropped Orange Crush

GT259 8" Orange Crush

4

GT033 GT030 GT044RED GT044BLK GT040 BIGFOOT GT044BLU GT043 GT092 GT091


Sauceace Tips!

GT117

- Always remember that the more solution removed during film application, the better the installation will appear.

- For automotive work, the Conqueror (GT202) and Side Swiper (GT207) have been proven in getting those hard to reach areas. The Slim Foot (GT040) and Big Foot (GT043) are designed specifically to reach into low profile areas of many rear windows and around rear brake lights.

- Use a Hard Card, Slammer (GT091), or Shuttle (GT092) to remove water pockets and "bump" out the edges, enhancing any application.
- You can increase the leverage of a standard handled squeegee by adding a D-Grip Motus handle (GT030). Excellent for heavy, security film applications.



Other Squeegee Essentials

Mark, Trim & Measure



GT107 6" Triumph Scraper

GT103 4" Scraper with 6" Handle GT105 4" Scraper Blades, Pack of 10 GT106 6" Heavy Duty Triumph Scraper

GT107A 6" Angled Triumph Scraper

GT107PC 6" Triumph Scraper with Slide

GT108 6" Triumph Scraper Blades, Pack of 25

GT108SS 6" Triumph Stainless Steel Blades, Pack of 25

GT109 1" Clip Scraper

GT110 Heavy Duty Triumph Blades, Pack of 10 *Use with GT106 or GT107

GT137 Stainless Steel 1" Blades. Pack of 100

GT138 Heavy Duty 1" Razor Scraper

GT139 Plastic Razor Blades

GT140 Single Edge Blades, Pack of 100

GT210 3" Triumph Scraper

GT211 3" Triumph Blades, Pack of 10

GT212 1" Blade Ade

The Scraper Choice Depends on the Application!

The 6" Triumph Scrapers and Blades are the best and most widely used for flat glass cleaning. The type of Triumph Scraper depends on personal preference.

For automotive glass, use either single edge blades, stainless steel single edge blades or plastic razor blades with the holder of your preference.

GT026 NT Injector Cartridge Knife

GT027 NT Pro A-1 "Red Dot" Knife

GT111 Auto Lock 8pt. Knife

GT112 Olfa UltraMax 8pt. Blades, Pack of 50

GT116 Olfa Stainless Steel Snap Blades, Pack of 50

GT123 Olfa Carbon Snap Blades, Pack of 50

GT124 Plastic Utility Knife

GT126 Olfa "Silver" Stainless Steel Knife

GT127 Olfa "A" Knife

GT128 Ceramic Safety Film Cutter

GT133 BLADEater

GT134 BLADEater blade well replacement (not pictured)

GT226 Olfa "Silver" 2 Auto-Lock Knife



Aren't All Knives and Blades the same?

The answer is no, so you want to make sure that you choose the correct tool for the job.

REMEMBER -- ANY BLADE CAN CUT OR SCRATCH GLASS! It all depends on the glass, edge on the blade, and angle of the cut. If you use stainless steel blades exclusively, please note the GT126 and GT226 are the only knives loaded with stainless steel blades.

GT123

If you're installing thick security films, you need a wide blade knife like the Auto Lock 8-Point (GT111) and the triple-honed, super-sharp blades like the Olfa UltraMax (GT112). They cut through thick films like butter!

Remember the BLADEater to protect your customers and their property from unwanted and dangerous blade tips. No matter what knife or blade you use, be sure to use a SHARP blade every time.



GT133

Knives & Blades

GT128